



Contents

Retail Portfolio	3
GWSCF Portfolio	18
Office Portfolio	35
GWOF Portfolio	50
Logistics Portfolio	85







Casuarina Square, Northern Territory

GPT

Casuarina Square is the premier shopping destination in Darwin and the Northern Territory. The centre is located in the northern suburbs of Darwin, a 15 minute drive from Darwin's Central Business District (CBD) and 20 minutes from the satellite town of Palmerston.

The centre includes two discount department stores, two supermarkets, a variety of specialty stores and a cinema entertainment offer. The centre is also complimented by a 303 bed student accommodation facility operated by Unilodge. Casuarina Square is also home to one of Australia's largest solar rooftop system's after installation of the 1.25MW (megawatt) system in 2015.

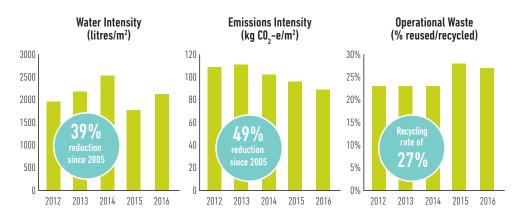
Current Valuation

A new entertainment and leisure precinct named "The Quarter" was successfully launched in July 2016. The project saw the introduction of 12 new dining tenancies and a Timezone entertainment centre.

Key Metrics as at 31 December 2016

General

50% GPT	Fair Value ¹		\$313.0m
50% GWSCF	Capitalisation Rate ²		5.75%
October 1973	Valuation Type		External
Regional Centre	Income (12 months)		\$17.6m
Completed 1973 / Refurbished 1998			
	Sales Information		
54,700 sqm		Total Centre	Specialties
196	Sales Turnover per Square Metre	\$8,529	\$11,501
2,365	Occupancy Costs	10.2%	16.3%
2017: 26%	Annual Centre Turnover	\$388.9m	
2019: 18%	Key Tenants		
99.6%			Area (sqm)
	Kmart		7,450
	Big W		6,130
	Woolworths		5,020
	BCC Cinemas		4,120
	Coles		3,750
	50% GWSCF October 1973 Regional Centre Completed 1973 / Refurbished 1998 54,700 sqm 196 2,365 2017: 26% 2018: 14% 2019: 18%	50% GWSCF October 1973 Regional Centre Completed 1973 / Refurbished 1998 Sales Information 54,700 sqm 196 2,365 2017: 26% 2018: 14% 2019: 18% 99.6% Kmart Big W Woolworths BCC Cinemas	50% GWSCF October 1973 Regional Centre Completed 1973 / Refurbished 1998 Sales Information 54,700 sqm 196 2,365 2017: 26% 2017: 26% 2019: 18% 99.6% Key Tenants Scient Turnover Sales Information Key Tenants Key Woolworths BCC Cinemas



^{1.} Includes retail and student accommodation 2. Retail component only.





Charlestown Square, New South Wales

GPT

Charlestown Square is the largest shopping and entertainment destination in the Newcastle and Hunter region.

The super regional centre comprises a Myer department store, two discount department stores and two full line supermarkets. In addition, the centre has a strong entertainment, leisure and lifestyle component.

In July 2016 Charlestown Square saw the introduction of global fast fashion retailer H&M, the first store to open in Regional NSW.

Key Metrics as at 31 December 2016

General	
Ownership Interest	100% GPT
Acquired (by GPT)	December 1977
Asset Type	Super Regional Centre
Construction/Refurbishment	Completed 1979 / Refurbished 1989, 2011
Centre Details	

oontro Botano	
Total GLA	93,500 sqm
Number of Tenancies	279
Car Parking Spaces	3,450
Specialty Expiry Profile by Base Rent	2017: 35%
	2018: 13%
	2019: 5%
Retail Occupancy	99.2%

Current Valuation

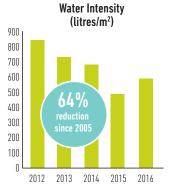
Fair Value	\$892.6m
Capitalisation Rate	5.75%
Valuation Type	Internal
ncome (12 months)	\$47.7m

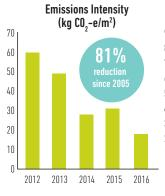
Sales Information

	Total Centre	Specialties	
Sales Turnover per Square Metre	\$7,043	\$11,858	
Occupancy Costs	10.0%	14.0%	
Annual Centre Turnover	\$545.2m		

Key Tenants

	Area (sqm)
Myer	11,500
Big W	7,750
Target	5,590
Woolworths	4,800
Reading Cinemas	4,580
Coles	4,320
Aldi	790











Highpoint Shopping Centre, Victoria

GPT

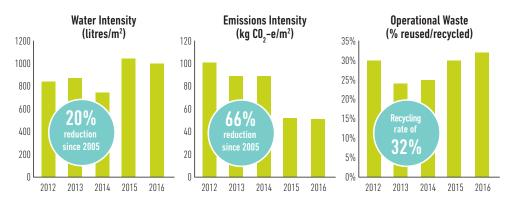
Highpoint Shopping Centre is located in Maribyrnong, eight kilometres north-west of the Melbourne CBD and is one of Australia's leading retail destinations.

Highpoint is one of the largest shopping centres in Australia and incorporates over 470 stores including western Melbourne's first David Jones, as well as several international retailers including Zara, Topshop, Apple and Samsung.

The centre provides a strong retail experience for customers and provides the western region of Melbourne with an extensive retail, entertainment and lifestyle offer.

Key Metrics as at 31 December 2016

General		Current Valuation		
Ownership Interest Co-Owners Acquired (by GPT) Asset Type Construction/Refurbishment	16.67% GPT 58.33% GWSCF 25% Highpoint Property Group August 2009 Super Regional Centre Main Centre: Completed 1975	Fair Value Capitalisation Rate Valuation Type Income (12 months)		\$383.2m 4.75% External \$19.1m
	Refurbished 1989, 1995, 2006, 2013 Homemaker Centre: Completed 1990			
Centre Details		Sales Information		
Total GLA	154,000 sqm		Total Centre	Specialties
Number of Tenancies	474	Sales Turnover per Square Metre	\$6,935	\$10,771
Car Parking Spaces	7,341	Occupancy Costs	13.6%	19.5%
Specialty Expiry Profile by Base Rent	2017: 25%	Annual Centre Turnover	\$991.4m	
	2018: 25% 2019: 16%	Key Tenants		
Retail Occupancy	99.9%			Area (sqm)
,		Myer		19,120
		David Jones		14,000
		Target		9,920
		Hoyts		9,030
		Big W		8,160
		Woolworths		4,240







Melbourne Central, Victoria

GPT

Melbourne Central is a landmark office and retail property, located in the Melbourne CBD. Surrounding the historic Shot Tower, Melbourne Central features contemporary fashion retailers as well as a vibrant entertainment precinct.

With close to 300 retailers, the shopping centre covers two city blocks and is conveniently located directly above Melbourne Central train station.

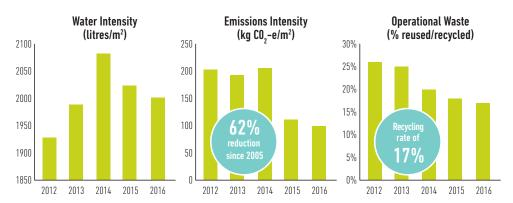
A GPT managed retail asset, the urban shopping centre attracts a wide variety of customers including CBD workers, tourists, students and residents from the inner ring suburbs of Melbourne.

Key Metrics as at 31 December 2016

General		Current Valuation		
Ownership Interest	100% GPT	Fair Value ¹		\$1,274.0m
Acquired (by GPT)	May 1999	Capitalisation Rate ²		5.00%
Asset Type	City Centre	Valuation Type		External
Construction/Refurbishment	Completed 1991 / Refurbished 2005, 2011	Income (12 months)		\$68.1m
Centre Details		— Sales Information		
Total GLA	56,000 sqm	outes information	Total Centre	Specialties
Number of Tenancies Car Parking Spaces	296 879	Sales Turnover per Square Metre	\$9,914	\$12,064
Specialty Expiry Profile by Base Rent	2017: 20%	Occupancy Costs	15.1%	18.5%
opecially Expiry Fronte by base Neril	2018: 13%	Annual Centre Turnover	\$496.6m	
	2019: 19%			
Retail Occupancy	99.8%	Key Tenants		
				Area (sqm)
		Hoyts		7,710

Coles

Sustainability



^{1.} Includes retail and car park. 2. Retail component only.

1,310



New South Wales



Rouse Hill Town Centre, New South Wales

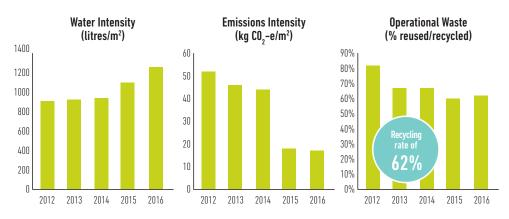
GPT

Rouse Hill Town Centre is located approximately 35km north-west of the Sydney CBD. Rouse Hill Town Centre combines the traditional values and streetscape of a contemporary market town with the latest shopping, dining and lifestyle choices, and has set a new standard for sustainable retail developments.

The centre is located along Windsor Road in the Baulkham Hills Local Government Area and features two discount department stores, two supermarkets and a cinema/entertainment precinct.

Key Metrics as at 31 December 2016

General		Current Valuation			
Ownership Interest	100% GPT	Fair Value		\$578.8m	
Acquired (by GPT)	Stage 1: September 2007	Capitalisation Rate		5.75%	
Asset Type	Stage 2: March 2008 Regional Centre	Valuation Type		External	
Construction/Refurbishment	Completed 2008	Income (12 months)		\$33.9m	
Centre Details		Sales Information			
Total GLA	69,300 sqm		Total Centre	Specialties	
Number of Tenancies	250	Sales Turnover per Square Metre	\$7,062	\$8,409	
Car Parking Spaces	2,767	Occupancy Costs	9.2%	14.7%	
Specialty Expiry Profile by Base Rent	2017: 16% 2018: 29%	Annual Centre Turnover	\$430.4m		
D 1 10	2019: 21%	Key Tenants			
Retail Occupancy	100.0%			Area (sqm)	
		Big W		8,560	
		Target		6,820	
		Reading Cinemas		5,780	
		Woolworths		4,610	
		Coles		4,120	





Sunshine Plaza

Queensland



Sunshine Plaza, Queensland

GPT

Sunshine Plaza is located in Maroochydore on Queensland's Sunshine Coast. The centre includes the region's only Myer department store, two discount department stores and two full line supermarkets. In addition, the centre has a strong entertainment, leisure and lifestyle component.

Sunshine Plaza is owned jointly with Australian Prime Property Fund Retail and is managed by Lend Lease.

In August 2016, the co-owners announced that work has begun on a \$400 million re-development of the centre. The scheme incorporates a 34,400 square metre retail expansion to include David Jones, Big W, International Mini Majors, 105 specialty stores and additional 1,420 car parking spaces. The project is due for completion in the fourth quarter of 2018.

Key Metrics as at 31 December 2016

General		
Ownership Interest	50% GPT	
Co-Owner	50% Australian Prime Property Fund Retail	
Acquired (by GPT)	December 1992	
Asset Type	Major Regional Centre	
Construction/Refurbishment	Completed 1994 / Refurbished 2002	
Centre Details		
Total GLA ¹	73,400 sqm	
Number of Tenancies ¹	249	
Car Parking Spaces ¹	3,546	

Total GLA ¹	73,400 sqm
Number of Tenancies ¹	249
Car Parking Spaces ¹	3,546
Specialty Expiry Profile by Base Rent	2017: 35%
	2018: 24%
	2019: 12%
Retail Occupancy	99.8%

Current Valuation

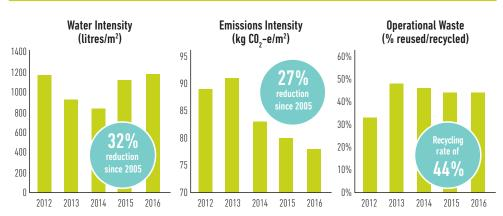
Fair Value	\$417.3m
Capitalisation Rate	5.50%
Valuation Type	External
Income (12 months)	\$24.6m


Sales Information

	Total Centre	Specialties	
Sales Turnover per Square Metre	\$8,606	\$11,704	
Occupancy Costs	11.4%	18.6%	
Annual Centre Turnover	\$535.5m		
v - .			

Key Tenants

	Area (sqm)
Myer	12,890
Target	6,920
Kmart	6,590
Coles	5,850
BCC Cinemas	4,690
Woolworths	3,880







Westfield Penrith, New South Wales

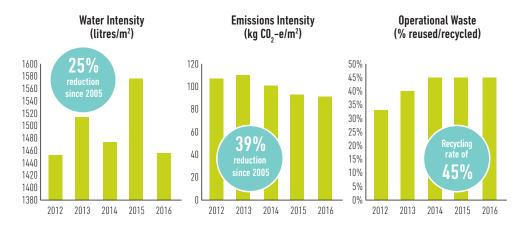
GPT

Westfield Penrith is a super-regional shopping centre located in the heart of Penrith, which is approximately a one hour drive west of the Sydney CBD. The centre includes a Myer department store, two discount department stores, a cinema complex and two supermarkets.

Westfield Penrith is owned jointly with, and managed by Scentre.

Key Metrics as at 31 December 2016

General		Current Valuation		
Ownership Interest	50% GPT	Fair Value		\$636.2m
Co-Owner	50% Scentre Group	Capitalisation Rate		5.25%
Acquired (by GPT)	June 1971	Valuation Type		Internal
Asset Type	Super Regional Centre	Income (12 months)		\$33.5m
Construction/Refurbishment	Completed 1971 / Refurbished 2005			
Centre Details		Sales Information		
Total GLA	91,800 sqm		Total Centre	Specialties
Number of Tenancies	314	Sales Turnover per Square Metre	\$7,738	\$12,308
Car Parking Spaces	3,521	Occupancy Costs	11.9%	17.8%
Specialty Expiry Profile by Base Rent	2017: 34%	Annual Centre Turnover	\$636.7m	
	2018: 15% 2019: 16%	Key Tenants		
Retail Occupancy	100.0%			Area (sqm)
······································		Myer		20,110
		Big W		8,740
		Target		7,100
		Hoyts		4,790
		Woolworths		3,800
		Aldi		1,620







Casuarina Square, Northern Territory

GWSCF PORTFOLIO

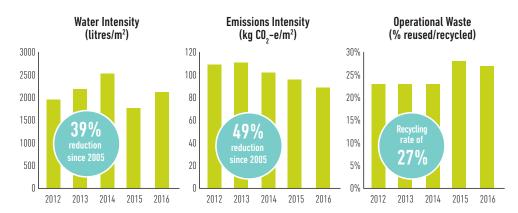
Casuarina Square is the premier shopping destination in Darwin and the Northern Territory. The centre is located in the northern suburbs of Darwin, a 15 minute drive from Darwin's Central Business District (CBD) and 20 minutes from the satellite town of Palmerston.

The centre includes two discount department stores, two supermarkets, a variety of specialty stores and a cinema entertainment offer. The centre is also complimented by a 303 bed student accommodation facility operated by Unilodge. Casuarina Square is also home to one of Australia's largest solar rooftop system's after installation of the 1.25MW (megawatt) system in 2015.


A new entertainment and leisure precinct named "The Quarter" was successfully launched in July 2016. The project saw the introduction of 12 new dining tenancies and a Timezone entertainment centre.

Key Metrics as at 31 December 2016

General		Current Valuation		
Ownership Interest	50% GWSCF	Fair Value ¹	\$313.0m	
Co-Owner	50% GPT	Capitalisation Rate ²	5.75%	
Acquired (by GWSCF)	June 2012	Valuation Type	External	
Asset Type	Regional Centre	71		
Construction/Refurbishment	Completed 1973 / Refurbished 1998			
Centre Details		Sales Information		
Total GLA	54,700 sqm		Total Centre	Specialties
Number of Tenancies	196	Sales Turnover per Square Metre	\$8,529	\$11,501
Car Parking Spaces	2,365	Occupancy Costs	10.2%	16.3%
Specialty Expiry Profile by Base Rent	2017: 26%	Annual Centre Turnover	\$388.9m	
	2018: 14% 2019: 18%	Key Tenants		
Retail Occupancy	99.6%			Area (sqm)
notan occupancy	7.1676	Kmart		7,450
		Big W		6,130
		Woolworths		5,020
		BCC Cinemas		4,120
		Coles		3,750



^{1.} Includes retail and student accommodation 2. Retail component only.





Chirnside Park, Victoria

GWSCF PORTFOLIO

4,180

3,500

3,290

1,530

Chirnside Park is a regional shopping centre that has been servicing the community of outer eastern Melbourne since 1979. The centre offers customers an extensive selection of stores, with a strong focus on convenience and value-driven fresh food.

Situated approximately 30 kilometres north-east of the Melbourne CBD, Chirnside Park incorporates two discount department stores, three supermarkets, over 100 specialty stores and an eight-screen Reading Cinema. The centre provides an excellent convenience offer in the north-eastern region of Melbourne.

Current Valuation

Key Metrics as at 31 December 2016

General

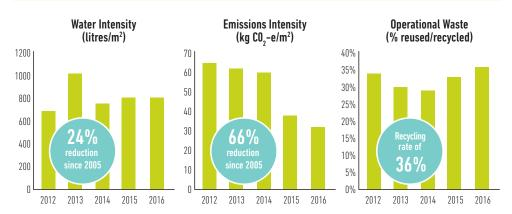
100% GWSCF	Fair Value		\$274.0m
March 2007	Capitalisation Rate		6.00%
Regional Centre	Valuation Type		External
Completed 1979 / Refurbished 1999, 2002			
	Sales Information		
37,600 sqm		Total Centre	Specialties
115	Sales Turnover per Square Metre	\$8,167	\$11,605
2,045	Occupancy Costs	8.6%	15.5%
2017: 25%	Annual Centre Turnover	\$273.3m	
2018: 22% 2019: 16%	Key Tenants		
			Area (sqm)
70.770	Kmart		8,250
	Target		4,770
	March 2007 Regional Centre Completed 1979 / Refurbished 1999, 2002 37,600 sqm 115 2,045 2017: 25%	March 2007 Regional Centre Completed 1979 / Refurbished 1999, 2002 Sales Information 37,600 sqm 115 2,045 2017: 25% 2018: 22% 2019: 16% 98.9% Capitalisation Rate Valuation Type Sales Information Key Tenants Kmart	March 2007 Capitalisation Rate Regional Centre Valuation Type Sales Information Total Centre 115 Sales Turnover per Square Metre \$8,167 2,045 Occupancy Costs 8.6% 2017: 25% Annual Centre Turnover \$273.3m 2018: 22% Key Tenants 98.9% Kmart

Woolworths

Coles

Aldi

Reading Cinemas







Highpoint Shopping Centre, Victoria

GWSCF PORTFOLIO

Highpoint Shopping Centre is located in Maribyrnong, eight kilometres north-west of the Melbourne CBD and is one of Australia's leading retail destinations.

Highpoint is one of the largest shopping centres in Australia and incorporates over 470 stores including western Melbourne's first David Jones, as well as several international retailers including Zara, Topshop, Apple and Samsung.

The centre provides a strong retail experience for customers and provides the western region of Melbourne with an extensive retail, entertainment and lifestyle offer.

Key Metrics as at 31 December 2016

General	
Ownership Interest	58.33% GWSCF
Co-Owners	16.67% GPT 25% Highpoint Property Group
Acquired (by GWSCF)	March 2007
Asset Type	Super Regional Centre
Construction/Refurbishment	Main Centre: Completed 1975 Refurbished 1989, 1995, 2006, 2013 Homemaker Centre: Completed 1990

Centre Details

Total GLA	154,000 sqm
Number of Tenancies	474
Car Parking Spaces	7,341
Specialty Expiry Profile by Base Rent	2017: 25%
	2018: 25%
	2019: 16%
Retail Occupancy	99.9%

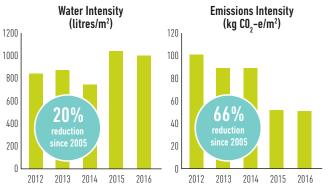
Current Valuation

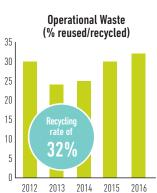
Fair Value ¹	\$1,341.1m
Capitalisation Rate	4.75%
Valuation Type	External

Sales Information

	Total Centre	Specialties	
Sales Turnover per Square Metre	\$6,935	\$10,771	
Occupancy Costs	13.6%	19.5%	
Annual Centre Turnover	\$991.4m		
Key Tenants			
		Area (sqm)	
Myer		19,120	

	Alea (Sylli)
Myer	19,120
David Jones	14,000
Target	9,920
Hoyts	9,030
Big W	8,160
Woolworths	4.240









Macarthur Square, New South Wales

GWSCF PORTFOLIO

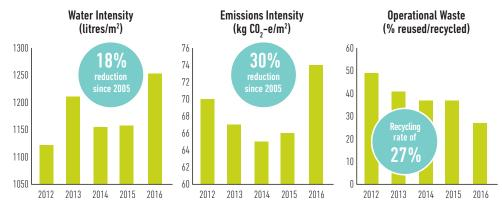
Macarthur Square is located in Campbelltown, 50 kilometres south-west of the Sydney CBD, in an area of strong population growth. As the only regional centre in its trade area, the centre provides customers with a unique retail, entertainment and community destination. The centre includes a department store, two discount department stores, two supermarkets, a variety of specialty stores and a cinema entertainment offer.

In July 2015, the co-owners commenced a \$240 million re-development of the centre, adding approximately 16,000 square metres to the property including a new full line Coles, Aldi, Harris Scarfe and H&M, in addition to refurbished David Jones, Woolworths and Target stores. The development also adds approximately 45 specialty stores, a fresh food market hall, new dining offer and improved car parking. The main extension is on program to open in March 2017.

Macarthur Square is jointly owned with Australian Prime Property Fund Retail and is managed by Lend Lease.


Key Metrics as at 31 December 2016

General		Current Valuation		
Ownership Interest	50% GWSCF	Fair Value		\$512.4m
Co-Owner	50% Australian Prime Property Fund Retail	Capitalisation Rate		5.75%
Acquired (by GWSCF)	March 2007	Valuation Type		External
Asset Type	Major Regional Centre			
Construction/Refurbishment	Completed 1979 / Refurbished 2006			
Centre Details		Sales Information ²		
Total GLA ¹	94,600 sqm		Total Centre	Specialties
Number of Tenancies ¹	303	Sales Turnover per Square Metre	\$6,151	\$10,558
Car Parking Spaces ¹	3,600	Occupancy Costs	10.6%	16.2%
Specialty Expiry Profile by Base Rent	2017: 21%	Annual Centre Turnover	\$539.6m	
	2018: 14% 2019: 8%	Key Tenants ³		
Retail Occupancy ²	n/a			Area (sqm)
netall occupancy	11/ 0	Big W		8,790
		David Jones		6,900
		Event Cinemas		6,090
		Target		5,310
		Coles		4,650
		Woolworths		4,190
		Aldi		1,500



^{1.} Pre-development impact.

Development impacted.
 Post development completion.





Northland Shopping Centre, Victoria

GWSCF PORTFOLIO

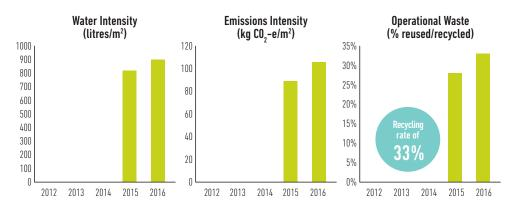
Northland Shopping Centre is located in East Preston, approximately 11 kilometres north of Melbourne's CBD.

The centre includes a department store, two discount department stores, three supermarkets and a cinema entertainment offer. The trade area in which the centre is located is supported by strong demographic trends including above average household income levels and continued infill and high density development which will drive future population growth.

Northland Shopping Centre is jointly owned with, and managed by Vicinity Centres.

Key Metrics as at 31 December 2016

General		Current Valuation		
Ownership Interest	50% GWSCF	Fair Value		\$483.0m
Co-Owner	50% Vicinity Centres	Capitalisation Rate		5.625%
Acquired (by GWSCF)	May 2014	Valuation Type		External
Asset Type	Super Regional Centre			
Construction/Refurbishment	Completed 1966 / Last refurbished 2009			
Centre Details		Sales Information		
Total GLA	97,400 sqm		Total Centre	Specialties
Number of Tenancies	317	Sales Turnover per Square Metre	\$5,949	\$8,621
Car Parking Spaces	4,640	Occupancy Costs	13.1%	19.3%
Specialty Expiry Profile by Base Rent	2017: 36%	Annual Centre Turnover	\$525.9m	
	2018: 12% 2019: 14%	Key Tenants		
Retail Occupancy	99.7%			Area (sqm)
notali occupancy	7770	Myer		18,510
		Target		6,890
		Kmart		6,500
		Hoyts		6,180
		Coles		4,220
		Woolworths		4,030
		Aldi		1,500







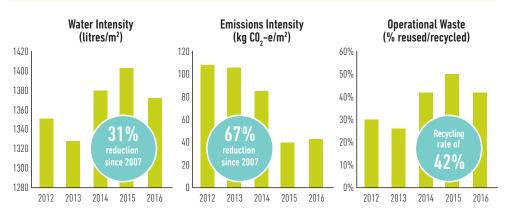
Norton Plaza, New South Wales

GWSCF PORTFOLIO

Norton Plaza is located in Leichhardt, six kilometres west of the Sydney CBD and is a high performing neighbourhood shopping centre anchored by a full line Coles supermarket.

Key Metrics as at 31 December 2016

General		Current Valuation		
Ownership Interest	100% GWSCF	Fair Value		\$137.4m
Acquired (by GWSCF)	November 2007	Capitalisation Rate		6.00%
Asset Type	Neighbourhood Centre	Valuation Type		External
Construction/Refurbishment	Completed late 1990s and 2000			
Centre Details		Sales Information		
Total GLA	11,900 sqm		Total Centre	Specialties
Number of Tenancies	53	Sales Turnover per Square Metre	\$14,573	\$12,013
Car Parking Spaces	460	Occupancy Costs	6.4%	13.7%
Specialty Expiry Profile by Base Rent	2017: 19%	Annual Centre Turnover	\$127.4m	
	2018: 14%			
	2019: 14%	Key Tenants		
Retail Occupancy	99.1%			Area (sqm)
,		Coles		3,770







Parkmore Shopping Centre, Victoria

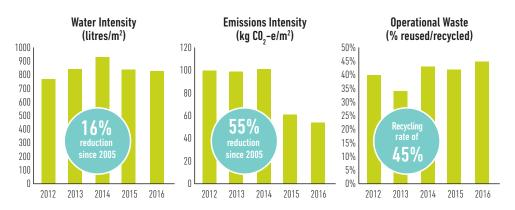
GWSCF PORTFOLIO

Parkmore Shopping Centre is a regional shopping centre offering an extensive selection of stores and services in a modern and convenient environment. The centre is located approximately 35 kilometres from the Melbourne CBD, in the suburb of Keysborough and has been servicing the eastern suburbs of Melbourne since 1973.

Parkmore Shopping Centre incorporates two discount department stores and two supermarkets as well as a strong convenience and service offering, with approximately 130 stores.

Key Metrics as at 31 December 2016

General		Current Valuation		
Ownership Interest Acquired (by GWSCF) Asset Type Construction/Refurbishment	100% GWSCF March 2007 Regional Centre Completed 1973 / Refurbished 1995, 2007	Fair Value Capitalisation Rate Valuation Type		\$254.3m 6.25% External
Centre Details		Sales Information		
Total GLA	36,900 sqm		Total Centre	Specialties
Number of Tenancies	129	Sales Turnover per Square Metre	\$7,415	\$8,866
Car Parking Spaces	2,630	Occupancy Costs	8.2%	15.2%
Specialty Expiry Profile by Base Rent	2017: 32%	Annual Centre Turnover	\$255.2m	
	2018: 15% 2019: 23%	Key Tenants		
Retail Occupancy	98.4%			Area (sqm)
		Kmart		8,390
		Big W		6,670
		Coles		3,850
		Woolworths		3,490







Wollongong Central, New South Wales

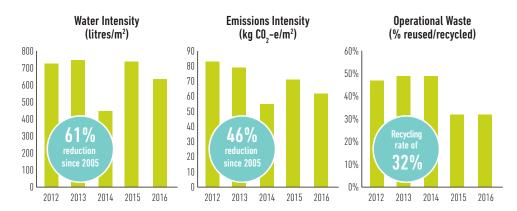
GWSCF PORTFOLIO

Wollongong Central is located in the CBD of Wollongong, approximately 90 kilometres south of Sydney. The centre comprises 230 tenancies including a Coles supermarket, a Target discount department store, H&M and over 650 car spaces.

Works are currently underway to accommodate a new generation David Jones department store, new 1,500 square metre mini-major tenancy, associated specialty remixing and an upgrade to building services and amenities. The new David Jones store is on program to open in late 2017.


Key Metrics as at 31 December 2016


General		Current Valuation		
Ownership Interest	100% GWSCF	Fair Value ¹		\$403.3m
Acquired (by GWSCF)	March 2007	Capitalisation Rate		5.75%
Asset Type	City Centre	Valuation Type		External
Construction/Refurbishment	Completed 1975 / Refurbished 1985, 2009, 2014			
Centre Details		Sales Information ²		
Total GLA ²	56,600 sqm		Total Centre	Specialties
Number of Tenancies ²	230	Sales Turnover per Square Metre	\$6,601	\$8,427
Car Parking Spaces	2,000	Occupancy Costs	10.3%	14.8%
Specialty Expiry Profile by Base Rent	2017: 22%	Annual Centre Turnover	\$275.0m	
	2018: 6% 2019: 21%	Key Tenants		
Retail Occupancy	98.2%			Area (sqm)
		David Jones		8,180
		Coles		4,080
		Target		2,640



^{1.} Includes ancillary properties. 2. Development impacted.

³³









Australia Square, 264 George Street, Sydney

GPT

One of the most iconic prime office properties, Australia Square is situated in the core of Sydney's CBD, spanning George, Bond and Pitt Streets, and Curtin Place. The complex comprises the 48 level circular tower building, the adjacent 13 level plaza building, the 0 Bar revolving restaurant, a substantial car park, and external plaza courtyard.

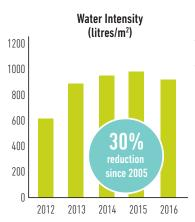
The Tower at Australia Square has achieved a 4.5 star NABERS Energy rating and a 3.5 star NABERS Water rating, with the Plaza achieving a 5.5 star NABERS Energy rating and a 3.5 star NABERS Water rating.

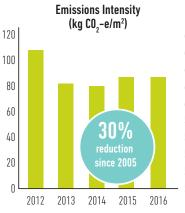
Key Metrics as at 31 December 2016

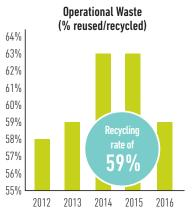
1 2004

Current Valuation	
Fair Value	\$402.6m
Capitalisation Rate	5.57%
Valuation Type	Internal
Income (12 months)	\$22.8m
Office Occupancy	
Actual	99.9%
Including Signed Leases	99.9%
Including Heads of Agreement	100.0%
Key Tenants	
	Area (sqm)
HWL Ebsworth	6,200
Origin Energy	5,150


Sustainability













Citigroup Centre, 2 Park Street, Sydney

GPT

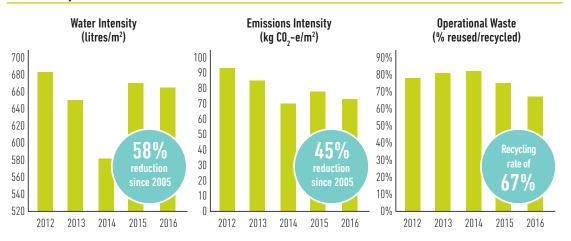
The Citigroup Centre at 2 Park Street is a landmark Premium Grade office building located on the corner of George and Park Streets, Sydney. Completed in 2000, the 47 level building has large, highly efficient floor plates and upper levels that command panoramic city and harbour views. The asset is connected to a four level retail podium which has access to Town Hall Station, offering easy access to public transport to all areas of the Sydney CBD.

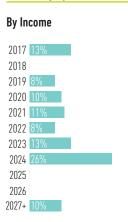
Citigroup Centre has achieved a 5.0 star NABERS Energy rating and a 3.5 star NABERS Water rating.

Key Metrics as at 31 December 2016

General		Current Valuation		
Ownership Interest	50% GPT	Fair Value	\$554.5m	
Co-Owner	Charter Hall Office Trust (50%)	Capitalisation Rate	5.50%	
Acquired (by GPT)	December 2001	Valuation Type	Internal	
Asset Quality	Premium Grade	Income (12 months)	\$30.4m	
Construction/Refurbishment	Completed 2000			
Property Details		Office Occupancy		
Office	73,200 sqm	Actual	86.9%	
Retail	500 sqm	Including Signed Leases	99.6%	
Car Parking Spaces	273	Including Heads of Agreement	100.0%	
Typical Floor Plate	1,770 sqm	J J		
Office Tenant Details		Key Tenants		
Number of Office Tenants	45		Area (sqm)	
WALE (by income)	5.5 years	Citibank	15,030	
.,	·	Amazon	11,060	

Sustainability









MLC Centre, 19 Martin Place, Sydney

GPT

The MLC Centre dominates the Sydney skyline, and is located in the core of the Sydney CBD, bordered by Martin Place, Castlereagh and King Streets. The MLC Centre is in the heart of Sydney's commercial, legal and financial district and comprises a 67 level tower, an extensive retail complex, expansive outdoor areas, car parking and the Theatre Royal. The retail precinct includes a dominant food court and a number of fashion brands.

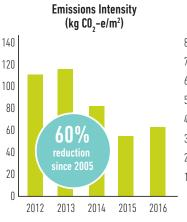
The MLC Centre has achieved a 5.5 star NABERS Energy rating and a 2.5 star NABERS Water rating.

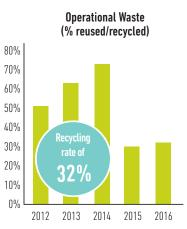
Key Metrics as at 31 December 2016

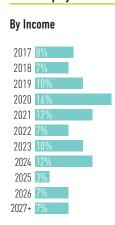
General		Current Valuation	
Ownership Interest	50% GPT	Fair Value	\$531.5m
Co-Owner	QIC (50%)	Capitalisation Rate	5.64%
Acquired (by GPT)	April 1987	Valuation Type	Internal
Asset Quality	A-Grade	Income (12 months)	\$27.3m
Construction/Refurbishment	Completed 1978 / Refurbished late 1990s and 2015		
Property Details		Office Occupancy	
Office	67,100 sqm	Actual	95.2%
Retail	5,700 sqm	Including Signed Leases	99.5%
Car Parking Spaces	308	Including Heads of Agreement	99.5%
Typical Floor Plate	1,200 sqm	J J	
Office Tenant Details		Key Tenants	
Number of Office Tenants	69		Area (sqm)
WALE (by income)	5.2 years	Sparke Helmore	5,200
		Government – NSW	5,000


Sustainability

Water Intensity (litres/m²) 900 800 700 600 500 400 300 reduction since 2005 200 100 2012 2013 2014 2015 2016











Governor Phillip & Governor Macquarie Towers, 1 Farrer Place, Sydney

GPT

1 Farrer Place is regarded as Sydney's pre-eminent office building with expansive harbour views. The complex consists of 84,900 sqm of Premium Grade accommodation comprising Governor Phillip tower, a 64 level office building; Governor Macquarie Tower, a 41 level office building; Phillip Street Terraces, being five restored historic terraces; and nine levels of basement car parking for over 654 cars.

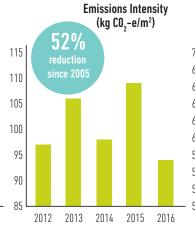
Governor Phillip Tower has achieved a 3.5 star NABERS Energy rating and a 2.5 star NABERS Water rating.

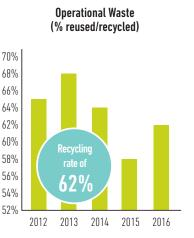
Key Metrics as at 31 December 2016

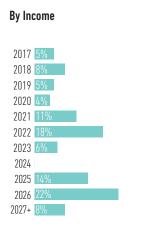
General		Current Valuation	
Ownership Interest Co-Owners Acquired (by GPT) Asset Quality Construction/Refurbishment	25% GPT Dexus Property Group (50%) APPF Commercial (25%) December 2003 Premium Grade Completed 1993/1994	Fair Value Capitalisation Rate Valuation Type Income (12 months)	\$435.1m 5.16% Internal \$19.5m
Property Details		Office Occupancy	
Office	84,600 sqm	Actual	82.7%
Retail	300 sqm	Including Signed Leases	91.7%
Car Parking Spaces	654	Including Heads of Agreement	93.1%
Typical Floor Plate	GPT: 1,450 sqm GMT: 1,240 sqm		
Office Tenant Details		Key Tenants	
Number of Office Tenants	67		Area (sqm)
WALE (by income)	6.6 years	King & Wood Mallesons Minter Ellison	10,390 9,500

Sustainability

Water Intensity (litres/m²)











Melbourne Central Tower, 360 Elizabeth Street, Melbourne

GPT

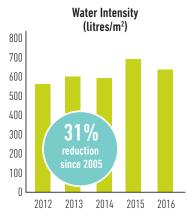
Melbourne Central is a landmark office and retail property located in the Melbourne CBD. Melbourne Central Tower is a 51 level, Premium Grade office tower located adjacent to Melbourne Central's retail component. Completed in 1991, the Tower is dominant in the Melbourne skyline. The asset is occupied by blue chip, banking and Government tenants.

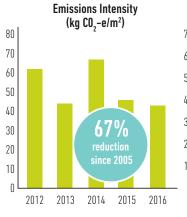
The building has a 5.0 star NABERS Energy rating and a 3.0 star NABERS Water rating.

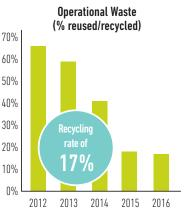
Key Metrics as at 31 December 2016

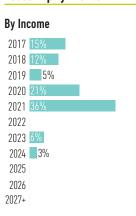
General		Current Valuation		
Ownership Interest	100% GPT	Fair Value	\$513.5m	
Acquired (by GPT)	May 1999	Capitalisation Rate	5.75%	
Asset Quality	Premium Grade	Valuation Type	Internal	
Construction/Refurbishment	Completed 1991	Income (12 months)	\$31.9m	
Property Details		Office Occupancy		
Office	65,600 sqm	Actual	92.7%	
Retail	n/a	Including Signed Leases	94.9%	
Car Parking Spaces	n/a	Including Heads of Agreement	99.4%	
Typical Floor Plate	1,480 sqm			
Office Tenant Details		Key Tenants		
Number of Office Tenants	20		Area (sqm)	
WALE (by income)	3.3 years	NBN Co	14,760	
		Members Equity Bank	12,200	

Sustainability















CBW, Corner of Bourke & William Streets, Melbourne

GPT

CBW is an A-Grade office complex located in the core of Melbourne's CBD and comprises a mixed use development incorporating 181 William Street, 550 Bourke Street and Goldsbrough Lane.

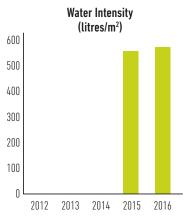
181 William Street comprises a 26 level office tower which occupies a prominent position on the north west corner of William Street and Bourke Street. 550 Bourke Street comprises a 19 level office tower located west of 181 William Street and borders Ramsay Lane. Goldsbrough Lane is the retail precinct of the complex and comprises an undercover retail plaza and laneway which provides pedestrian access between the two office towers.

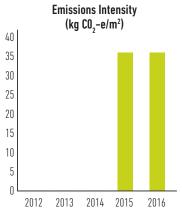
CBW has achieved a 5.0 star Green Star rating, a 5.0 star NABERS Energy rating and a 4.5 star NABERS Water rating.

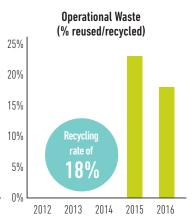
Key Metrics as at 31 December 2016

General		Current Valuation	
Ownership Interest	50% GPT	Fair Value	\$336.3m
Co-Owner	GW0F (50%)	Capitalisation Rate	5.63%
Acquired (by GPT)	October 2014	Valuation Type	External
Asset Quality	A-Grade	Income (12 months)	\$19.2m
Construction/Refurbishment	Completed 2009		
Property Details		Office Occupancy	
Office	76,100 sqm	Actual	96.0%
Retail	5,300 sqm	Including Signed Leases	98.0%
Car Parking Spaces	413	Including Heads of Agreement	98.0%
Typical Floor Plate	181 William: 1,920 sqm		
	550 Bourke: 1,510 sqm		
Office Tenant Details		Key Tenants	
Number of Office Tenants	16		Area (sqm)
WALE (by income)	6.8 years	IAG	28,520
		Deloitte	19,630

Sustainability













One One Eagle Street, Brisbane

GPT

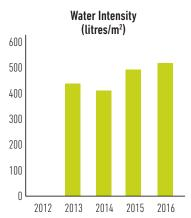
One One One Eagle Street is a Premium Grade, 63,700 sqm, 54 level office tower in Brisbane's prime commercial 'Golden Triangle' precinct. The recently developed tower is designed to take advantage of the outstanding location and Brisbane River views.

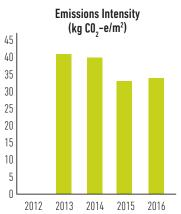
The building has achieved the highest rating available, a 6 star Green Star As Built rating from the Green Building Council of Australia. One One One Eagle Street has also achieved a 5.5 star NABERS Energy rating and 4.5 star NABERS Water Rating. Featuring the latest Tri-generation technology, the building can generate its own power, reducing peak demand on energy supply and lowering greenhouse gas emissions.

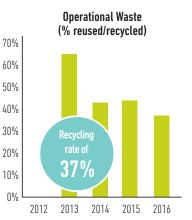
Key Metrics as at 31 December 2016

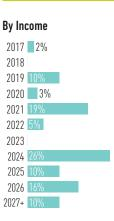
General		Current Valuation	
Ownership Interest Co-Owner Acquired (by GPT) Asset Quality Construction/Refurbishment	33.33% GPT GWOF (66.67%) October 2008 Premium Grade Completed 2012	Fair Value Capitalisation Rate Valuation Type Income (12 months)	\$284.2m 5.50% External \$16.7m
Property Details		Office Occupancy	
Office Retail Car Parking Spaces Typical Floor Plate	63,700 sqm 400 sqm 115 1,450 sqm	Actual Including Signed Leases Including Heads of Agreement	97.8% 97.8% 98.8%
Office Tenant Details		Voy Tononto	
Number of Office Tenants WALE (by income)	21 7.0 years	Arrow Energy EY	Area (sqm) 14,800 9,000


Sustainability













Liberty Place, 161 Castlereagh Street, Sydney

GWOF

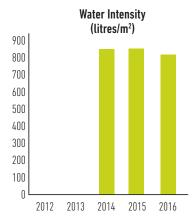
Liberty Place is a Premium Grade office complex in the heart of the Sydney CBD comprising ANZ Tower, Legion House, 167 Castlereagh Street, an outdoor retail plaza and a car park. The 42 level ANZ Tower features unrivalled harbour and city views and incorporates a dual street frontage, connecting Castlereagh and Pitt Streets.

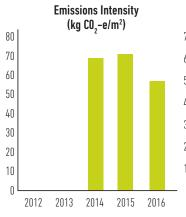
The asset has achieved a 6 star Green Star rating for Office Design, a 5.0 star NABERS Energy rating and a 3.5 star NABERS Water rating. Liberty Place has been awarded the Heritage Award at the 2013 API NSW Excellence in Property Awards and in 2014 was awarded 'Best Building' in the Office category at the World Architecture Festival in Singapore.

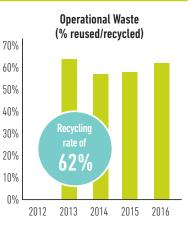
Key Metrics as at 31 December 2016

General		Current Valuation	
Ownership Interest Co-Owners Acquired (by GWOF) Asset Quality Construction/Refurbishment	50% GWOF Blackstone (25%) ISPT (25%) April 2010 Premium Grade Completed 2013	Fair Value Capitalisation Rate Valuation Type	\$587.5m 5.00% External
Property Details		Office Occupancy	
Office	56,400 sqm	Actual	100.0%
Retail	2,900 sqm	Including Signed Leases	100.0%
Car Parking Spaces	144	Including Heads of Agreement	100.0%
Typical Floor Plate	1,625 sqm	• •	
Office Tenant Details		Key Tenants	
Number of Office Tenants	9		Area (sqm)
WALE (by income)	8.6 years	ANZ	28,410
		Herbert Smith Freehills	19,970

Sustainability













Darling Park 1 & 2 and Cockle Bay Wharf, 201 Sussex Street, Sydney

GWOF

Darling Park is a landmark commercial and retail complex located in Sydney's popular Darling Harbour precinct. The site comprises three Premium Grade office buildings and a retail and entertainment complex, known as Cockle Bay Wharf.

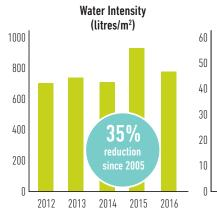
The towers and Cockle Bay Wharf are connected by plazas, galleries and business lounges. Darling Park provides its tenants with a complete environment, including the crescent gardens, waterfront restaurants and cafes, and large, efficient, column-free floor plates with expansive water views.

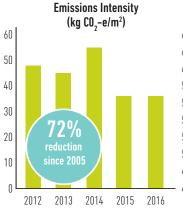
Darling Park Tower 1 has achieved a 5.5 star NABERS Energy rating and 3.5 star NABERS Water rating, with Darling Park Tower 2 achieving a 6.0 star NABERS Energy rating and 3.0 star NABERS Water rating.

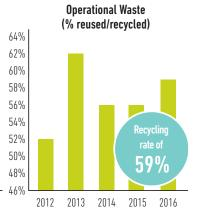
Key Metrics as at 31 December 2016

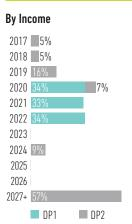
General		Current Valuation		
Ownership Interest	50% GWOF	Fair Value	\$815.4m	
Co-Owners	AWOF (20%) Brookfield (30%)	Capitalisation Rate	DP1: 5.50% DP2: 5.25%	
Acquired (by GWOF)	July 2006	Valuation Type	Internal	
Asset Quality	Premium Grade	valuation type	internat	
Construction/Refurbishment	Tower 1: Completed 1994 Tower 2: Completed 1999			
		Office Occupancy		
Property Details		Actual	100.0%	
Office	101,900 sqm	Including Signed Leases	100.0%	
Retail	9,800 sqm	Including Heads of Agreement	100.0%	
Car Parking Spaces	691	ilictualing fleads of Agreement	100.070	
Typical Floor Plate	1,900 sqm			
		Key Tenants		
Office Tenant Details			Area (sqm)	
Number of Office Tenants	8	CBA	54,060	
WALE (by income)	DP1: 5.0 years DP2: 9.5 years¹	PwC	36,420	

Sustainability











201 Sussex Street, Sydney



Darling Park 3, 201 Sussex Street, Sydney

GWOF

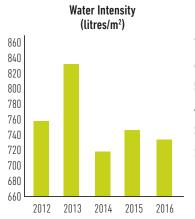
The Premium Grade Darling Park 3, the third stage of the Darling Park complex, was completed in November 2005. The 18 level building was the first office tower to be rated a 5.0 star Base Building under the NABERS Energy ratings, the highest rating available at the time.

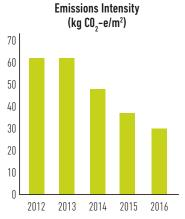
Since 2011, Tower 3 has achieved a 5.5 star NABERS Energy rating and a 3.5 star NABERS Water rating.

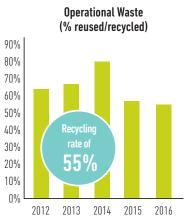
Key Metrics as at 31 December 2016

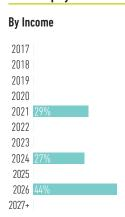
General		Current Valuation		
Ownership Interest Acquired (by GWOF) Asset Quality Construction/Refurbishment	100% GWOF July 2006 Premium Grade Completed 2005	Fair Value Capitalisation Rate Valuation Type	\$413.7m 5.50% Internal	
Property Details		Office Occupancy		
Office	29,800 sqm	Actual	45.3%	
Retail	20 sqm	Including Signed Leases	67.6%	
Car Parking Spaces	137	Including Heads of Agreement	75.0%	
Typical Floor Plate	1,500 sqm	, ,		
Office Tenant Details		Key Tenants		
Number of Office Tenants	4		Area (sqm)	
WALE (by income)	7.6 years	Rabobank	9,070	
		Salesforce	5,880	

Sustainability













HSBC Centre, 580 George Street, Sydney

GWOF

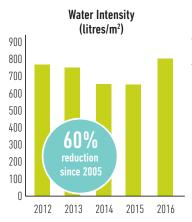
HSBC Centre comprises an A-Grade office and retail asset prominently located in the midtown precinct of the Sydney CBD. The building comprises 33 office levels and a retail precinct which is linked by a pedestrian underpass to Town Hall Railway Station. The recently completed foyer refurbishment provides a dramatic new office entry area and prime George Street retail space.

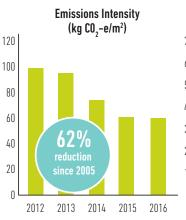
 $\label{eq:hamiltonian} \textit{HSBC Centre has achieved a 5.5 star NABERS Energy rating and a 3.0 star NABERS Water rating.}$

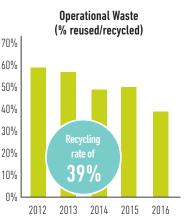
Key Metrics as at 31 December 2016

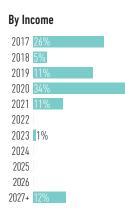
General		Current Valuation		
Ownership Interest	100% GW0F	Fair Value	\$467.0m	
Acquired (by GWOF)	July 2006	Capitalisation Rate	5.75%	
Asset Quality	A-Grade	Valuation Type	External	
Construction/Refurbishment	Completed 1988 / Refurbished 2002/2015			
Property Details		Office Occupancy		
Office	37,300 sqm	Actual	96.5%	
Retail	4,200 sqm	Including Signed Leases	100.0%	
Car Parking Spaces	141	Including Heads of Agreement	100.0%	
Typical Floor Plate	1,300 sqm			
Office Tenant Details		Key Tenants		
Number of Office Tenants	22		Area (sqm)	
WALE (by income)	3.7 years	HSBC Bank Australia	10,670	
		Avant Insurance	3,810	

Sustainability













workplace⁶, 48 Pirrama Road, Sydney

GWOF

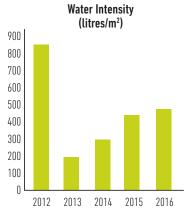
workplace⁶ is a waterfront A-Grade office building achieving world leading standards in environmental design and resource efficiency. workplace⁶ comprises 18,200 sqm of accommodation over six levels. The building, which was developed by GPT, was the first office development to achieve 6 star Green Star ratings for Design and As Built in NSW. The asset features spectacular harbour views, large campus-style floor plates, two levels of basement parking with 135 car spaces and the award-winning Doltone House function centre occupying the waterfront retail.

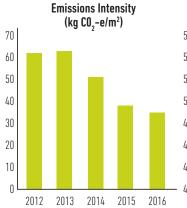
workplace⁶ has achieved a 5.5 star NABERS Energy rating and a 3.5 star NABERS Water rating.

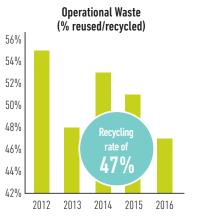
Key Metrics as at 31 December 2016

General		Current Valuation	
Ownership Interest	100% GW0F	Fair Value	\$225.0m
Acquired (by GWOF)	December 2007	Capitalisation Rate	6.00%
Asset Quality	A-Grade	Valuation Type	External
Construction/Refurbishment	Completed 2008		
Property Details		Office Occupancy	
Office	16,300 sqm	Actual	100.0%
Retail	1,900 sqm	Including Signed Leases	100.0%
Car Parking Spaces	135	Including Heads of Agreement	100.0%
Typical Floor Plate	3,600 sqm	, ,	
Office Tenant Details		Key Tenants	
Number of Office Tenants	2		Area (sqm)
WALE (by income)	4.2 years	Google Australia	9,850
		Accenture Australia	6,460


Sustainability













2 Southbank Boulevard, Melbourne

GWOF

2 Southbank Boulevard is located on the Southbank of the Yarra River in Melbourne. The A-Grade office tower benefits from a piazza which includes a retail area incorporating a café and a supermarket. The asset comprises a 38 storey tower and eight podium levels comprising approximately 53,500 sqm of office accommodation.

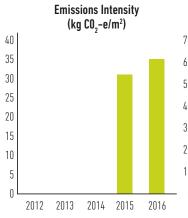
2 Southbank Boulevard has a 5.5 star NABERS Energy rating and a 4.0 star NABERS Water rating.

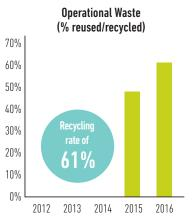
Key Metrics as at 31 December 2016

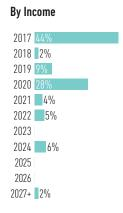
General		Current Valuation		
Ownership Interest	50% GW0F	Fair Value	\$231.1m	
Co-Owner	Frasers Property Australia (50%)	Capitalisation Rate	5.75%	
Acquired (by GWOF)	June 2014	Valuation Type	Internal	
Asset Quality	A-Grade			
Construction/Refurbishment	Completed 2008			
Property Details		Office Occupancy		
Office	53,500 sqm	Actual	98.5%	
Retail	1,400 sqm	Including Signed Leases	99.3%	
Car Parking Spaces	544	Including Heads of Agreement	99.3%	
Typical Floor Plate	1,860 sqm	ů ů		
Office Tenant Details		Key Tenants		
Number of Office Tenants	16		Area (sqm)	
WALE (by income)	2.6 years	PwC	22,970	
		Ausnet Services	8,110	

Sustainability

Water Intensity (litres/m²)











8 Exhibition Street, Melbourne

GWOF

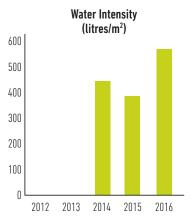
Located at the East or 'Paris' end of Melbourne's CBD, 8 Exhibition Street is a 44,900 sqm, 35 level, Premium Grade office tower. Central to public transport and road systems, the building offers views over The Domain, Royal Botanic Gardens, Southbank and further out towards Port Phillip Bay.

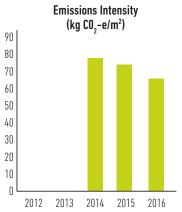
Built in 2005, the asset has water and energy efficient systems in place and has achieved a 4.5 star NABERS Energy rating and 3.5 star NABERS Water Rating.

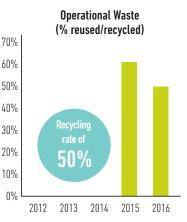
Key Metrics as at 31 December 2016

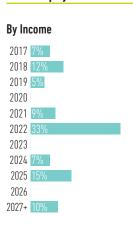
General		Current Valuation		
Ownership Interest	50% GWOF	Fair Value	\$210.7m	
Co-Owner	KREIT (50%)	Capitalisation Rate	5.25%	
Acquired (by GWOF)	April 2013	Valuation Type	Internal	
Asset Quality	Premium Grade			
Construction/Refurbishment	Completed 2005			
Property Details		Office Occupancy		
Office	44,600 sqm	Actual	88.1%	
Retail	300 sqm	Including Signed Leases	99.0%	
Car Parking Spaces	0	Including Heads of Agreement	99.0%	
Typical Floor Plate	1,620 sqm			
Office Tenant Details		Key Tenants		
Number of Office Tenants	15		Area (sqm)	
WALE (by income)	5.7 years	EY	16,510	
•	•	UBS	4.850	


Sustainability













100 Queen Street, Melbourne

GWOF

100 Queen Street is the former headquarters of the ANZ Banking Group which incorporates 100 Queen Street comprising a 35 level A-Grade office tower flanked by three integrated heritage buildings known as 380 Collins Street (five level former Stock Exchange Building), 90 Queen Street (seven level Safe Deposit Building) and 388 Collins Street (five level ANZ Branch building).

The property is located on the corner of Collins and Queen Streets, within the Western Core of the Melbourne CBD. The property benefits from a central Collins Street location and is situated within close proximity to the retail core and nearby transport linkages.


100 Queen Street has a 3.0 star NABERS Energy rating.

Key Metrics as at 31 December 2016

General		Current Valuation		
Ownership Interest	100% GW0F	Fair Value	\$274.5m	
Acquired (by GWOF)	December 2016	Capitalisation Rate	5.13%	
Asset Quality	A-Grade	Valuation Type	External	
Construction/Refurbishment	1993 (Office Tower)			
Property Details		Office Occupancy		
Office	34,900 sqm	Actual	100.0%	
Retail	1,600 sqm	Including Signed Leases	100.0%	
Car Parking Spaces	81	Including Heads of Agreement	100.0%	
Typical Floor Plate	930 sqm	, ,		
Office Tenant Details		Key Tenants		
Number of Office Tenants	1		Area (sqm)	
WALE (by income)	2.5 years	ANZ Banking Group	34,900	



By Inc	ome
2017	
2018	
2019	100%
2020	
2021	
2022	
2023	
2024	
2025	
2026	
2027+	





150 Collins Street, Melbourne

GWOF

Located in the exclusive 'Paris' end of Collins Street, 150 Collins Street is an A-Grade building with Premium Grade services. The development of 150 Collins Street reached completion in November 2014 and features 20,100 sqm of office and retail space.

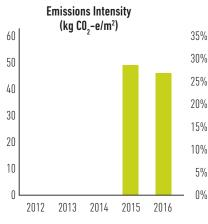
The asset has world-leading Environmentally Sustainable Design features that together, helped the building achieve a 6 star Green Star (Version 2 Office As Built) rating and is targeting a 5 star NABERS Energy rating.

Key Metrics as at 31 December 2016

General		Current Valuation		
Ownership Interest	100% GWOF	Fair Value	\$214.6m	
Acquired (by GWOF)	July 2012	Capitalisation Rate	5.38%	
Asset Quality	A-Grade	Valuation Type	Internal	
Construction/Refurbishment	Completed 2014			
Property Details		Office Occupancy		
Office	19,100 sqm	Actual	93.0%	
Retail	1,000 sqm	Including Signed Leases	93.0%	
Car Parking Spaces	143	Including Heads of Agreement	93.0%	
Typical Floor Plate	1,520 sqm	3 3		
Office Tenant Details		Key Tenants		
Number of Office Tenants	3		Area (sqm)	
WALE (by income)	9.7 years	Westpac Group	14,080	
		VECCI	2,800	

Sustainability

Water Intensity (litres/m²) 600 500 400 300 200 100 2012 2013 2014 2015 2016



By Income Operational Waste (% reused/recycled)

Recycling

2013

2014

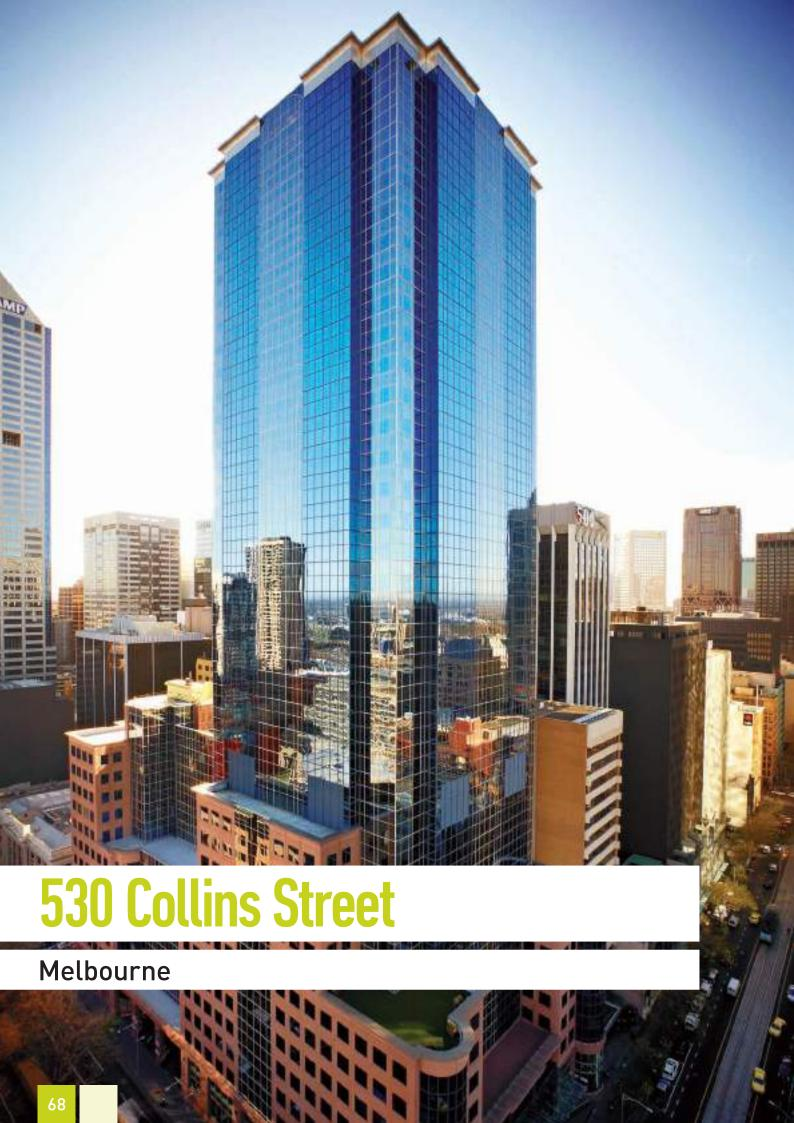
2015

2016

5%

2012







530 Collins Street, Melbourne

GWOF

Located in the heart of Melbourne's corporate precinct, on the north east corner of Collins and King Streets, 530 Collins Street is a Premium Grade commercial office building which was completed in 1991. The asset is highly sought after with large, flexible floor plates, a prime location and spectacular city views. Serviced by major public transport routes, 530 Collins Street also has four levels of basement car parking.

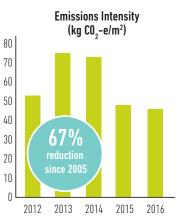
530 Collins Street has a 5.5 star NABERS Energy rating and a 2.5 star NABERS Water rating.

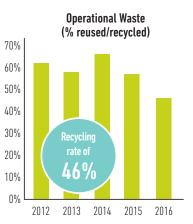
Key Metrics as at 31 December 2016

General		Current Valuation	
Ownership Interest Acquired (by GWOF) Asset Quality Construction/Refurbishment	100% GWOF July 2006 Premium Grade Completed 1991 / Refurbished 2009	Fair Value Capitalisation Rate Valuation Type	\$576.3m 5.63% External
Property Details		Office Occupancy	
Office	65,700 sqm	Actual	98.8%
Retail	1,600 sqm	Including Signed Leases	98.8%
Car Parking Spaces Typical Floor Plate	308 Tower: 1,300 sqm Podium: 3,500 sqm	Including Heads of Agreement	98.8%
Office Tenant Details		Key Tenants	
Number of Office Tenants	26		Area (sqm)
WALE (by income)	4.2 years	Suncorp Bank of Melbourne	15,450 7,030

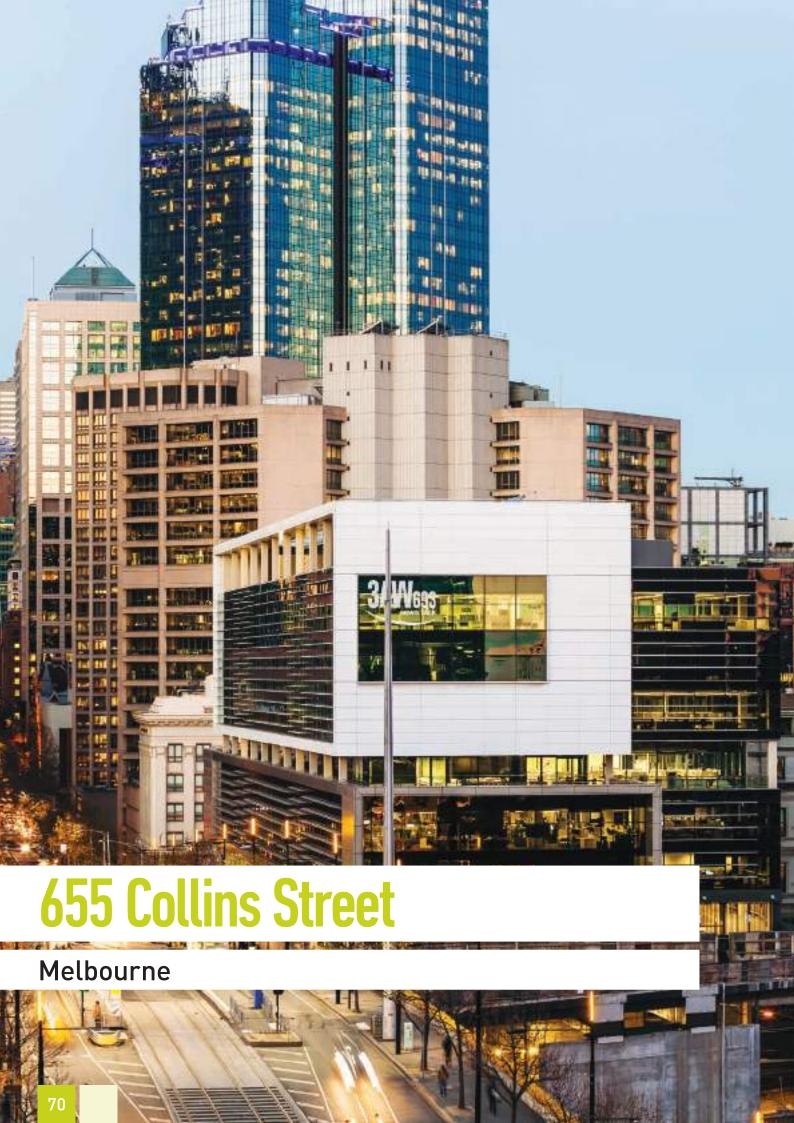
Sustainability

Water Intensity (litres/m²) 700 600 500 400 300 200 100 0 2012 2013 2014 2015 2016











655 Collins Street, Melbourne

GWOF

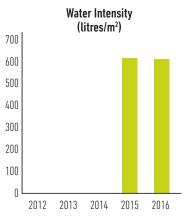
655 Collins Street is an eight level, A-Grade office building, prominently located on the corner of Collins and Spencer Streets. The asset is situated opposite the major railway and transport hub of Southern Cross Station. The asset was constructed in 2009 and comprises large campus-style floors, all with excellent natural light and strong tenant appeal.

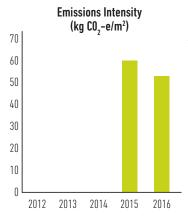
655 Collins Street has a 5.0 star NABERS Energy rating and a 3.5 star NABERS Water rating.

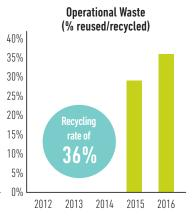
Key Metrics as at 31 December 2016

General		Current Valuation		
Ownership Interest	100% GW0F	Fair Value	\$137.9m	
Acquired (by GWOF)	May 2014	Capitalisation Rate	5.25%	
Asset Quality	A-Grade	Valuation Type	Internal	
Construction/Refurbishment	Completed 2009			
Property Details		Office Occupancy		
Office	16,600 sqm	Actual	100.0%	
Retail	0 sqm	Including Signed Leases	100.0%	
Car Parking Spaces	89	Including Heads of Agreement	100.0%	
Typical Floor Plate	2,500 sqm	,		
Office Tenant Details		Key Tenants		
Number of Office Tenants	1		Area (sqm)	
WALE (by income)	12.9 years	The Age	16,600	

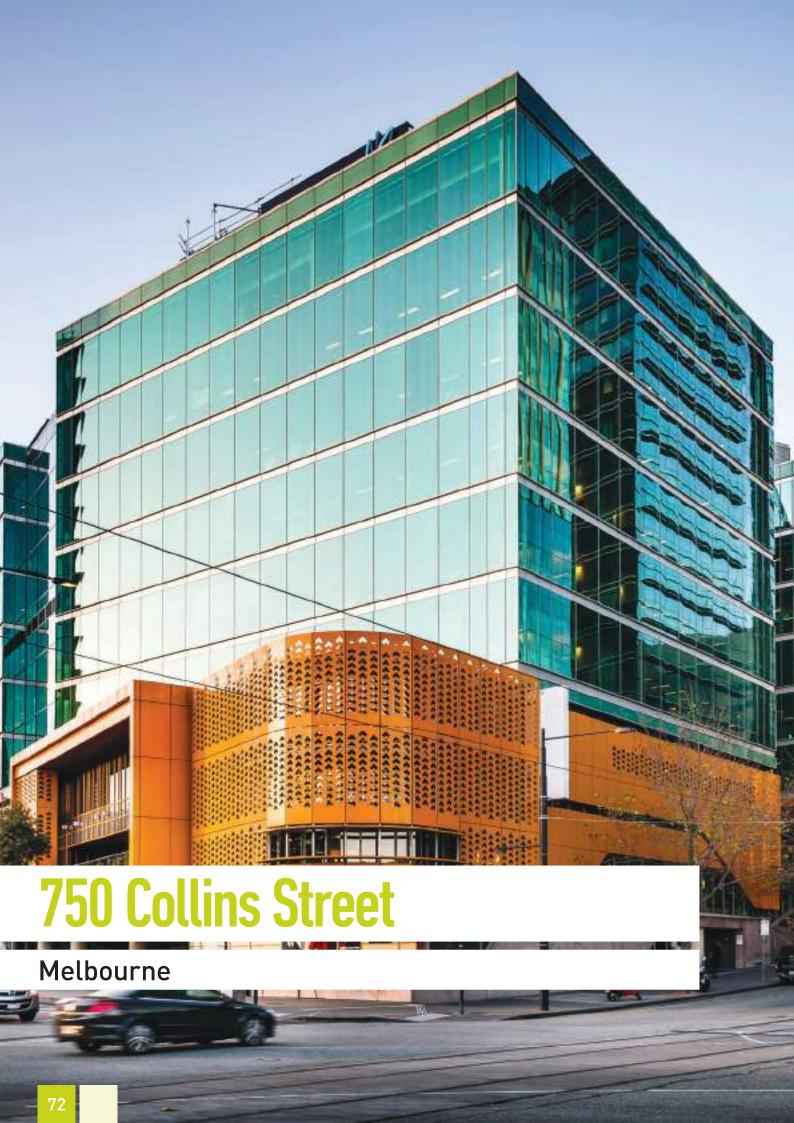
Sustainability













750 Collins Street, Melbourne

GWOF

750 Collins Street is an A-Grade office building completed in 2007. Situated in Melbourne's dynamic Docklands precinct, the property occupies a 7,700 sqm site on the corner of Collins Street and Batman's Hill Drive.

The property comprises a 10 level campus-style building with super-sized office floor plates of approximately 5,550 square metres, featuring excellent natural light to each elevation.

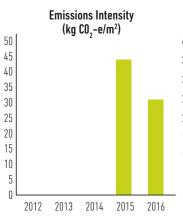
750 Collins Street has a 5.5 star NABERS Energy rating and a 5.0 star NABERS Water rating.

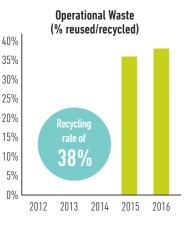
Key Metrics as at 31 December 2016

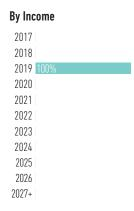
General		Current Valuation		
Ownership Interest	100% GWOF	Fair Value	\$250.2m	
Acquired (by GWOF)	May 2014	Capitalisation Rate	6.75%	
Asset Quality	A-Grade	Valuation Type	Internal	
Construction/Refurbishment	Completed 2007			
Property Details		Office Occupancy		
Office	37,300 sqm	Actual	100.0%	
Retail	3,200 sqm	Including Signed Leases	100.0%	
Car Parking Spaces	422	Including Heads of Agreement	100.0%	
Typical Floor Plate	5,550 sqm			
Office Tenant Details		Key Tenants		
Number of Office Tenants	1		Area (sqm)	
WALE (by income)	2.9 years	AMP	37,300	

Sustainability

Water Intensity (litres/m²) 350 300 250 200 150 100 50 0 2012 2013 2014 2015 2016











CBW, Corner of Bourke & William Streets, Melbourne

GWOF

CBW is an A-Grade office complex located in the core of Melbourne's CBD and comprises a mixed use development incorporating 181 William Street, 550 Bourke Street and Goldsbrough Lane.

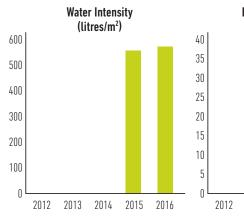
181 William Street comprises a 26 level office tower which occupies a prominent position on the north west corner of William Street and Bourke Street. 550 Bourke Street comprises a 19 level office tower located west of 181 William Street and borders Ramsay Lane. Goldsbrough Lane is the retail precinct of the complex and comprises an undercover retail plaza and laneway which provides pedestrian access between the two office towers.

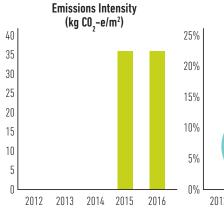
CBW has achieved a 5.0 star GreenStar rating, a 5.0 star NABERS Energy rating and a 4.5 star NABERS Water rating.

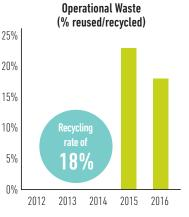
Key Metrics as at 31 December 2016

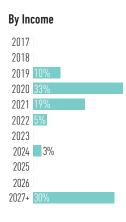
General		Current Valuation		
Ownership Interest	50% GW0F	Fair Value	\$336.3m	
Co-Owner	GPT (50%)	Capitalisation Rate	5.63%	
Acquired (by GWOF)	October 2014	Valuation Type	External	
Asset Quality	A-Grade			
Construction/Refurbishment	Completed 2009			
Property Details		Office Occupancy		
Office	76,100 sqm	Actual	96.0%	
Retail	5,300 sqm	Including Signed Leases	98.0%	
Car Parking Spaces	413	Including Heads of Agreement	98.0%	
Typical Floor Plate	181 William: 1,920 sqm 550 Bourke: 1,510 sqm	3		
Office Tenant Details		Key Tenants		
Number of Office Tenants	16		Area (sqm)	
WALE (by income)	6.8 years	IAG	28,520	
		Deloitte	19,630	


Sustainability













800/808 Bourke Street, Melbourne

GWOF

800 and 808 Bourke Street were completed in 2004. This contemporary home to the Australian head office of the National Australia Bank (NAB) is located on a prime, north-facing waterfront site in the Docklands Precinct in Melbourne.

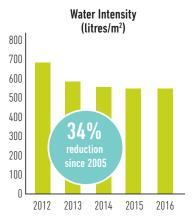
The asset embodies the key design elements of a modern workplace such as large open plan floors, open atria, operable windows, balconies, terraces, sunshades and extensive use of natural light.

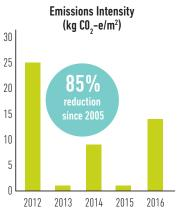
800/808 Bourke Street has a 5.5 star NABERS Energy rating and 3.0 star NABERS Water rating, and is the first building to be rated using the Green Star Performance Pilot, rating 4 stars.

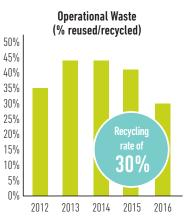
Key Metrics as at 31 December 2016

General		Current Valuation		
Ownership Interest	100% GWOF	Fair Value	\$525.0m	
Acquired (by GWOF)	July 2006	Capitalisation Rate	5.13%	
Asset Quality	A-Grade	Valuation Type	External	
Construction/Refurbishment	Completed 2004			
Property Details		Office Occupancy		
Office	59,600 sqm	Actual	100.0%	
Retail	1,700 sqm	Including Signed Leases	100.0%	
Car Parking Spaces	416	Including Heads of Agreement	100.0%	
Typical Floor Plate	3,500 sqm	,		
Office Tenant Details		Key Tenants		
Number of Office Tenants	1		Area (sqm)	
WALE (by income)	10.6 years	NAB	59,600	

Sustainability













One One One Eagle Street, Brisbane

GWOF

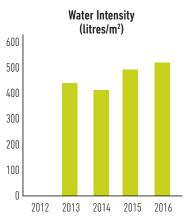
One One One Eagle Street is a Premium Grade, 63,700 sqm, 54 level office tower in Brisbane's prime commercial 'Golden Triangle' precinct. The recently developed tower is designed to take advantage of the outstanding location and Brisbane River views.

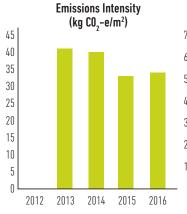
The building has achieved the highest rating available, a 6 star Green Star As Built rating from the Green Building Council of Australia. One One Eagle Street has also achieved a 5.5 star NABERS Energy rating and 4.5 star NABERS Water rating. Featuring the latest Tri-generation technology, the building can generate its own power, reducing peak demand on energy supply and lowering greenhouse gas emissions.

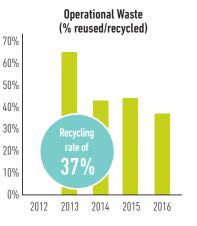
Key Metrics as at 31 December 2016

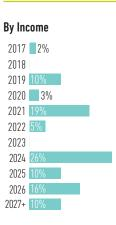
General		Current Valuation	
Ownership Interest	66.67% GW0F	Fair Value	\$568.3m
Co-Owners	GPT (33.33%)	Capitalisation Rate	5.50%
Acquired (by GWOF)	October 2008 (33.33%) and December 2016 (33.33%)	Valuation Type	External
Asset Quality	Premium Grade		
Construction/Refurbishment	Completed 2012		
Property Details		Office Occupancy	
Office	63,700 sqm	Actual	97.8%
Retail	400 sqm	Including Signed Leases	97.8%
Car Parking Spaces	115	Including Heads of Agreement	98.8%
Typical Floor Plate	1,450 sqm	ů ů	
Office Tenant Details		Key Tenants	
Number of Office Tenants	21		Area (sqm)
WALE (by income)	7.0 years	Arrow Energy	14,800
		EY	9,000


Sustainability













Riverside Centre, 123 Eagle Street, Brisbane

GWOF

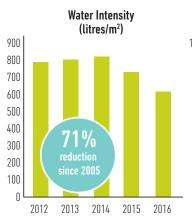
This pre-eminent landmark complex comprises a modern 41 level Premium Grade commercial building located in the heart of the 'Golden Triangle' in the Brisbane CBD, designed by one of Australia's leading architects Harry Seidler. The building incorporates quality office accommodation, waterfront restaurants, a car park for over 500 cars and an open plaza surrounded by retail accommodation.

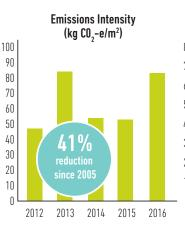
The Riverside Centre has a 5.5 star NABERS Energy rating and a 3.5 star NABERS Water rating.

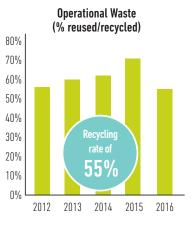
Key Metrics as at 31 December 2016

General		Current Valuation	
Ownership Interest	100% GW0F	Fair Value	\$628.8m
Acquired (by GWOF)	July 2006	Capitalisation Rate	5.88%
Asset Quality	Premium Grade	Valuation Type	Internal
Construction/Refurbishment	Completed 1986 / Refurbished 1998/2015		
Property Details		Office Occupancy	
Office	51,700 sqm	Actual	86.2%
Retail	4,500 sqm	Including Signed Leases	89.0%
Car Parking Spaces	500	Including Heads of Agreement	89.4%
Typical Floor Plate	1,500 sqm		
Office Tenant Details		Key Tenants	
Number of Office Tenants	28		Area (sqm)
WALE (by income)	3.0 years	PwC	8,710
-		Deloitte	5,800

Sustainability













545 Queen Street, Brisbane

GWOF

545 Queen Street is situated on a prominent island site located in the north eastern fringe of the financial precinct of Brisbane CBD. The site is located approximately 500 metres from Brisbane's Central Rail Station with good exposure to the high volumes of traffic on the northern entrance of Brisbane CBD.

The asset comprises 13,600 sqm of A-Grade office and retail space and offers tenants excellent amenities, transportation access and river views.

545 Queen Street has a 5.5 star NABERS Energy rating and a 2.5 star NABERS Water rating.

Key Metrics as at 31 December 2016

General		Current Valuation	
Ownership Interest	100% GW0F	Fair Value ¹	\$80.8m
Acquired (by GWOF)	June 2007	Capitalisation Rate	7.50%
Asset Quality	A-Grade	Valuation Type	External
Construction/Refurbishment	Completed 1991 / Redeveloped 2008		
Property Details		Office Occupancy	
Office	13,100 sqm	Actual ²	96.6%
Retail	500 sqm	Including Signed Leases ²	96.6%
Car Parking Spaces	100	Including Heads of Agreement ²	96.6%
Typical Floor Plate	750 sqm		
Office Tenant Details		Key Tenants	
Number of Office Tenants	5		Area (sqm)
WALE (by income)	0.6 years	Flight Centre	8,110
-	•	Calibre Global	2,770

Sustainability

Water Intensity Emissions Intensity Operational Waste (litres/m²) $(kg CO_2-e/m^2)$ (% reused/recycled) 2000 70 60% 1800 60 50% 1600 50 1400 40% 1200 40 1000 30% 30 800 20% 600 20 26% 400 10% 10 200 2012 2013 2014 2015 2016 2012 2013 2014 2015 2016 2012 2013 2014 2015 2016



^{1.} The Fair Value consists of the external valuation as at 31 December 2016 of \$68.5m and a non-refundable deposit of \$12.3m. The asset was scheduled for settlement in December 2016 for \$92.0m. The purchaser failed to settle at the contract date and an extension is currently being negotiated.

2. Post the end of the period, Flight Centre's lease expired (1 January 2017). Following this expiry, occupancy falls to 34.7%.







Rosehill Business Park, Camellia, NSW

GPT

Rosehill Business Park is a modern industrial asset located in the established central west industrial area of Sydney. The property features 41,900 sqm of lettable area across three buildings that were completed in separate stages. The property benefits from its close proximity to James Ruse Drive and the M4 motorway.

Key Metrics as at 31 December 2016

General		Current Valuation	
Ownership Interest	100% GPT	Fair Value	\$79.4m
Acquired (by GPT)	May 1998	Capitalisation Rate	6.50%
		Valuation Type	External
		Income (12 months)	\$6.2m

GLA	41,900 sqm
Site Area	79,700 sqm
Occupancy (Actual)	100.0%
Occupancy (Including Signed Leases)	100.0%
Occupancy (Including Heads of Agreement)	100.0%
WALE (by income)	1.8 years



10 Interchange Drive, Eastern Creek, NSW

GPT

10 Interchange Drive is located at the intersection of the M4 and the M7 motorways, with direct exposure to the M7 motorway. The property comprises a modern, purpose built warehouse and office facility, that is fully leased to Asics. The property features undercover parking and a showroom.

Key Metrics as at 31 December 2016

General		Current Valuation	
Ownership Interest	100% GPT	Fair Value	\$32.0m
Acquired (by GPT)	August 2012	Capitalisation Rate	6.75%
		Valuation Type	External
		Income (12 months)	\$2.5m

GLA	15,100 sqm
Site Area	30,200 sqm
Occupancy (Actual)	100.0%
Occupancy (Including Signed Leases)	100.0%
Occupancy (Including Heads of Agreement)	100.0%
WALE (by income)	3.5 years



Connect@Erskine Park, Cnr Lockwood and Templar Road, Erskine Park, NSW

GPT

Connect@Erskine Park is a 27.8 hectare site situated on the corner of Lockwood and Templar Road, Erskine Park. It is located approximately 26 kilometres west of the Parramatta CBD and 46 kilometres west of the Sydney CBD with good access to the major M4 and M7 motorways junctions.

Key Metrics as at 31 December 2016

General

Ownership Interest 100% GPT
Acquired (by GPT) May 2008

	16–34 Templar Road (Goodman Fielder)	36–52 Templar Road (Rand)	54–70 Templar Road (Coles RRM)	67–75 Templar Road (Target)	29–55 Lockwood Road (TNT Express)
GLA	15,200 sqm	24,500 sqm	21,000 sqm	12,700 sqm	32,200 sqm
Site Area	39,700 sqm	62,200 sqm	43,300 sqm	22,900 sqm	75,000 sqm
Occupancy (Actual)	100.0%	100.0%	100.0%	100.0%	100.0%
Occupancy (Including Signed Leases)	100.0%	100.0%	100.0%	100.0%	100.0%
Occupancy (Including Heads of Agreement)	100.0%	100.0%	100.0%	100.0%	100.0%
WALE (by income)	12.5 years	18.1 years	18.5 years	5.1 years	13.0 years
Current Valuation					
Fair Value	\$54.5m	\$97.0m	\$138.0m	\$23.5m	\$85.5m
Capitalisation Rate	6.00%	5.75%	6.00%	6.50%	5.75%
Valuation Type	Internal	Internal	Internal	External	Internal
Income (12 months)	\$3.6m	\$5.6m	\$10.0m	\$1.7m	\$5.0m



407 Pembroke Road, Minto, NSW

GPT

The property is located within easy access to major road networks (M5 and M7 motorways) and has the benefit of access to a railway siding from the Main Southern Railway. Current improvements comprise 15,300 sqm of modern office, warehouse and cold storage.

Key Metrics as at 31 December 2016

General		Current Valuation	
Ownership Interest	50% GPT	Fair Value	\$26.5m
Co-Owner	Austrak (50%)	Capitalisation Rate	7.25%
Acquired (by GPT)	October 2008	Valuation Type	Internal
		Income (12 months)	\$2.4m

GLA	15,300 sqm
Site Area	21,100 sqm
Occupancy (Actual)	100.0%
Occupancy (Including Signed Leases)	100.0%
Occupancy (Including Heads of Agreement)	100.0%
WALE (by income)	2.9 years



4 Holker Street, Newington, NSW

GPT

4 Holker Street, Newington comprises a modern, hi-tech data centre built in 2002. The property is well located close to major transport routes, approximately one kilometre north of the M4 Motorway, and in close proximity to Newington Shopping Centre and Sydney Olympic Park.

Key Metrics as at 31 December 2016

General		Current Valuation	Current Valuation		
Ownership Interest	100% GPT	Fair Value	\$29.0m		
Acquired (by GPT)	March 2006	Capitalisation Rate	6.50%		
		Valuation Type	External		
		Income (12 months)	\$3.2m		

GLA	7,400 sqm
Site Area	6,800 sqm
Occupancy (Actual)	100.0%
Occupancy (Including Signed Leases)	100.0%
Occupancy (Including Heads of Agreement)	100.0%
WALE (by income)	0.5 years



83 Derby Street, Silverwater, NSW

GPT

A well located property comprising a freestanding warehouse, with associated office space. The warehouse is separated into three units, however is currently being leased in one line to a single tenant. The improvements were completed between 2001 and 2003, and features 52 per cent site coverage and 142 car spaces.

Key Metrics as at 31 December 2016

General		Current Valuation		
Ownership Interest	100% GPT	Fair Value	\$31.8m	
Acquired (by GPT)	August 2012	Capitalisation Rate	6.25%	
		Valuation Type	External	
		Income (12 months)	\$2.1m	

GLA	17,000 sqm
Site Area	31,900 sqm
Occupancy (Actual)	100.0%
Occupancy (Including Signed Leases)	100.0%
Occupancy (Including Heads of Agreement)	100.0%
WALE (by income)	9.0 years



Town Centre, Sydney Olympic Park, NSW

GPT

The Town Centre located at Sydney Olympic Park consists of five neighbouring GPT assets that form a five hectare consolidated holding. The Town Centre provides GPT with a potential mixed-use development site.

Key Metrics as at 31 December 2016

General

Ownership Interest Acquired (by GPT) 100% GPT

2013 / 2005 / 2004 / 2010 / 2004

GLA 6,800 sqm 8,800 sqm 3,500 sqm 4,100 sqm 3,300 sqm Site Area 12,900 sqm 12,900 sqm 9,600 sqm 8,400 sqm 9,100 sqm Occupancy (Actual) 100.0% 100.0% 100.0% 26.8% 100.0% Occupancy (Including Signed Leases) 100.0% 100.0% 26.8% 100.0% Occupancy (Including Heads of Agreement) 100.0% 100.0% 26.8% 100.0% WALE (by income) 3.0 years 3.4 years 0.5 years 1.3 years 3.1 years Current Valuation \$24.0m \$26.5m \$15.0m \$11.1m \$11.3m Capitalisation Rate n/a 7.50% n/a n/a n/a n/a Valuation Type Internal S0.1m \$0.1m \$0.8m						
Site Area 12,900 sqm 12,900 sqm 9,600 sqm 8,400 sqm 9,100 sqm Occupancy (Actual) 100.0% 100.0% 26.8% 100.0% Occupancy (Including Signed Leases) 100.0% 100.0% 26.8% 100.0% Occupancy (Including Heads of Agreement) 100.0% 100.0% 26.8% 100.0% WALE (by income) 3.0 years 3.4 years 0.5 years 1.3 years 3.1 years Current Valuation Fair Value \$24.0m \$26.5m \$15.0m \$11.1m \$11.3m Capitalisation Rate n/a 7.50% n/a n/a n/a Valuation Type Internal Internal Internal Internal Internal		3 Figtree Drive	5 Figtree Drive	7 Figtree Drive	6 Herb Elliott Avenue	8 Herb Elliott Avenue
Occupancy (Actual) 100.0% 100.0% 100.0% 26.8% 100.0% Occupancy (Including Signed Leases) 100.0% 100.0% 100.0% 26.8% 100.0% Occupancy (Including Heads of Agreement) 100.0% 100.0% 26.8% 100.0% WALE (by income) 3.0 years 3.4 years 0.5 years 1.3 years 3.1 years Current Valuation Fair Value \$24.0m \$26.5m \$15.0m \$11.1m \$11.3m Capitalisation Rate n/a 7.50% n/a n/a n/a Valuation Type Internal Internal Internal Internal Internal	GLA	6,800 sqm	8,800 sqm	3,500 sqm	4,100 sqm	3,300 sqm
Occupancy (Including Signed Leases) 100.0% 100.0% 100.0% 26.8% 100.0% Occupancy (Including Heads of Agreement) 100.0% 100.0% 26.8% 100.0% WALE (by income) 3.0 years 3.4 years 0.5 years 1.3 years 3.1 years Current Valuation Fair Value \$24.0m \$26.5m \$15.0m \$11.1m \$11.3m Capitalisation Rate n/a 7.50% n/a n/a n/a Valuation Type Internal Internal Internal Internal Internal	Site Area	12,900 sqm	12,900 sqm	9,600 sqm	8,400 sqm	9,100 sqm
Occupancy (Including Heads of Agreement) 100.0% 100.0% 100.0% 26.8% 100.0% WALE (by income) 3.0 years 3.4 years 0.5 years 1.3 years 3.1 years Current Valuation Fair Value \$24.0m \$26.5m \$15.0m \$11.1m \$11.3m Capitalisation Rate n/a 7.50% n/a n/a n/a Valuation Type Internal Internal Internal Internal Internal	Occupancy (Actual)	100.0%	100.0%	100.0%	26.8%	100.0%
WALE (by income) 3.0 years 3.4 years 0.5 years 1.3 years 3.1 years Current Valuation Fair Value \$24.0m \$26.5m \$15.0m \$11.1m \$11.3m \$11.3m \$20.50m \$10.4 \$10.50m \$10.4 \$10.50m \$10.4 \$10.50m	Occupancy (Including Signed Leases)	100.0%	100.0%	100.0%	26.8%	100.0%
Current Valuation Fair Value \$24.0m \$26.5m \$15.0m \$11.1m \$11.3m Capitalisation Rate n/a 7.50% n/a n/a n/a n/a Valuation Type Internal Internal Internal Internal Internal	Occupancy (Including Heads of Agreement)	100.0%	100.0%	100.0%	26.8%	100.0%
Fair Value \$24.0m \$26.5m \$15.0m \$11.1m \$11.3m Capitalisation Rate n/a 7.50% n/a n/a n/a n/a Natural Internal In	WALE (by income)	3.0 years	3.4 years	0.5 years	1.3 years	3.1 years
Capitalisation Rate n/a 7.50% n/a n/a n/a n/a n/a luternal luterna	Current Valuation					
Valuation Type Internal Internal Internal Internal Internal Internal	Fair Value	\$24.0m	\$26.5m	\$15.0m	\$11.1m	\$11.3m
^	Capitalisation Rate	n/a	7.50%	n/a	n/a	n/a
Income (12 months) \$2.0m \$2.2m \$1.1m \$0.1m	Valuation Type	Internal	Internal	Internal	Internal	Internal
	Income (12 months)	\$2.0m	\$2.2m	\$1.1m	\$0.1m	\$0.8m



Quad 1 & Quad 4, Sydney Olympic Park, NSW

GPT

Quad 1 and Quad 4 form part of an integrated office precinct located at Sydney Olympic Park, close to significant infrastructure and public recreational amenities. Set within a fully landscaped environment the business park is an outstanding example of progressive, environmentally responsible and innovative design.

The Quad 1 building has achieved 5.0 Star NABERS Energy and 5.0 Star NABERS Water rating.

Key Metrics as at 31 December 2016

General

Ownership Interest Acquired (by GPT)

100% GPT

Completed 2001 / 2007

	Quad 1	Quad 4
GLA	4,500 sqm	8,100 sqm
Site Area	9,400 sqm	8,000 sqm
Occupancy (Actual)	100.0%	100.0%
Occupancy (Including Signed Leases)	100.0%	100.0%
Occupancy (Including Heads of Agreement)	100.0%	100.0%
WALE (by income)	3.0 years	13.2 years

Current Valuation

Quad 1	Quad 4	
\$23.4m	\$49.3m	
7.25%	6.50%	
Internal	Internal	
\$1.7m	\$2.7m	
	\$23.4m 7.25% Internal	\$23.4m \$49.3m 7.25% 6.50% Internal Internal



372–374 Victoria Street, Wetherill Park, NSW

GPT

The property comprises a high bay warehouse and associated offices. Wetherill Park is a traditional industrial area popular with transport, storage and distribution users. Victoria Street provides direct access to the Cumberland Highway, and proximity to the M4 and M7 motorways.

Key Metrics as at 31 December 2016

General		Current Valuation		
Ownership Interest	100% GPT	Fair Value	\$21.8m	
Acquired (by GPT)	July 2006	Capitalisation Rate	8.00%	
		Valuation Type	External	
		Income (12 months)	\$1.9m	

GLA	20,500 sqm
Site Area	40,900 sqm
Occupancy (Actual)	100.0%
Occupancy (Including Signed Leases)	100.0%
Occupancy (Including Heads of Agreement)	100.0%
WALE (by income)	3.1 years



38 Pine Road, Yennora, NSW

GPT

38 Pine Road Yennora is located within the established industrial precinct in Western Sydney. The property, comprising two separate warehouses, is well positioned to nearby transport connections including the Cumberland and Hume Highways, the M4 and M5 motorways and is opposite the Yennora Intermodal Terminal.

Key Metrics as at 31 December 2016

General		Current Valuation	Current Valuation		
Ownership Interest	100% GPT	Fair Value	\$52.2m		
Acquired (by GPT)	November 2013	Capitalisation Rate	7.50%		
		Valuation Type	Internal		
		Income (12 months)	\$3.8m		

GLA	33,200 sqm
Site Area	73,900 sqm
Occupancy (Actual)	100.0%
Occupancy (Including Signed Leases)	100.0%
Occupancy (Including Heads of Agreement)	100.0%
WALE (by income)	2.2 years



Citiwest Industrial Estate, Altona North, VIC

GPT

The estate comprises a complex of six high clearance warehouse distribution centres, 15 kilometres south west of the Melbourne CBD. The estate is bounded by Dohertys Road to the north, Grieve Parade to the east and Pinnacle Road to the south. Access to the Westgate Freeway and the Western Ring Road are available from Grieve Parade.

Key Metrics as at 31 December 2016

General		Current Valuation	
Ownership Interest	100% GPT	Fair Value	\$70.6m
Acquired (by GPT)	August 1994	Capitalisation Rate	7.14%
		Valuation Type	External
		Income (12 months)	\$3.8m

GLA	90,100 sqm
Site Area	201,800 sqm
Occupancy (Actual)	86.4%
Occupancy (Including Signed Leases)	100.0%
Occupancy (Including Heads of Agreement)	100.0%
WALE (by income)	2.4 years



Citiport Business Park, Port Melbourne, VIC

GPT

Citiport Business Park is a well located office and warehouse estate comprising a low-rise office building and 10 warehouse office units with adjoining showrooms. The property is located in the Port Melbourne precinct and features a good level of underground and on-grade parking.

Key Metrics as at 31 December 2016

General		Current Valuation	
Ownership Interest	100% GPT	Fair Value	\$71.0m
Acquired (by GPT)	February 2012	Capitalisation Rate	7.50%
		Valuation Type	Internal
		Income (12 months)	\$5.1m

GLA	27,000 sqm
Site Area	25,500 sqm
Occupancy (Actual)	94.2%
Occupancy (Including Signed Leases)	94.2%
Occupancy (Including Heads of Agreement)	94.2%
WALE (by income)	2.4 years



Austrak Business Park, Somerton, VIC

GPT

Austrak Business Park comprises approximately 99 hectares of industrial zoned land, located 20 kilometres north of the Melbourne CBD. The property offers a key point of difference with access to one of Australia's first fully integrated inter-modal rail terminals.

Key Metrics as at 31 December 2016

General		Current Valuation	
Ownership Interest	50% GPT	Fair Value	\$165.4m
Co-Owner	Austrak (50%)	Capitalisation Rate	6.29%
Acquired (by GPT)	October 2003	Valuation Type	External
		Income (12 months)	\$9.9m

GLA	210,000 sqm
Site Area	661,000 sqm
Occupancy (Actual)	95.1%
Occupancy (Including Signed Leases)	95.1%
Occupancy (Including Heads of Agreement)	95.1%
WALE (by income)	7.8 years



16-28 Quarry Road, Yatala, QLD

GPT

The property comprises two standalone warehouses, each providing approximately 20,400 sqm of clear span internal space and are strategically located in the Yatala Enterprise Area, approximately 40 kilometres south of the Brisbane CBD and approximately 40 kilometres north of the Gold Coast CBD.

Key Metrics as at 31 December 2016

General		Current Valuation	
Ownership Interest	100% GPT	Fair Value	\$43.2m
Acquired (by GPT)	November 2013	Capitalisation Rate	8.25%
		Valuation Type	External
		Income (12 months)	\$4.5m

GLA	40,800 sqm
Site Area	81,500 sqm
Occupancy (Actual)	55.1%
Occupancy (Including Signed Leases)	55.1%
Occupancy (Including Heads of Agreement)	55.1%
WALE (by income)	3.2 years



59 Forest Way, Karawatha, QLD

GPT

59 Forest Way is a new, state-of-the-art logistics facility located at Karawatha which is approximately 22 kilometres south of Brisbane's CBD. The 44,000 sqm of warehouse and office was custom-built for Toll Group on a 13.4 hectare site. The property is situated in the Logan Motorway precinct of South East Queensland which is now established as a prime location for large scale logistics facilities.

Key Metrics as at 31 December 2016

General		Current Valuation	
Ownership Interest	100% GPT	Fair Value	\$102.5m
Acquired (by GPT)	Completed April 2014	Capitalisation Rate	6.25%
		Valuation Type	Internal
		Income (12 months)	\$6.8m

GLA	44,000 sqm
Site Area	134,300 sqm
Occupancy (Actual)	100.0%
Occupancy (Including Signed Leases)	100.0%
Occupancy (Including Heads of Agreement)	100.0%
WALE (by income)	12.2 years